

BAS40W SERIES

SURFACE MOUNT SCHOTTKY DIODES

Reverse Voltage - 40 Volts Forward Current - 0.2 Ampere

0.086(2.2) 0.078(2.0) 0.096(2.45) 0.084(2.15) 0.035(1.35) 0.045(1.15) 0.045(1.15) 0.047(1.2)

FEATURES

- Fast switching speed
- Surface mount package Ideally suited for automatic insertion
- ◆ Electrically identical to standerd JEDEC
- ♦ High Conductance
- ◆ Lead free in comply with EU RoHS 2002/95/EC directives.
- Green molding compound as per IEC61249 Std..(Halogen Free)

MECHANICAL DATA

Case: JEDEC SOT-323, Molded plastic

Terminals: Solderable per MIL-STD-750 , Method 2026

Approx. Weight: 0.0002 ounces, 0.005 grams

Dimensions in inches and (millimeters)

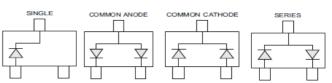
MAXIMUM RATINGS AND ELECTRICAL CHARACTERISTICS

Ratings at 25℃ ambient temperature unless otherwis e specified.

Single phase half-wave 60Hz, resistive or inductive load, for capacitive load current derate by 20%.

PARAMETER	SYMBOLS	BAS40W	BAS40AW	BAS40CW	BAS40SW	UNITS
Marking Code		S40	S42	S43	S44	Volts
Reverse Voltage	V_R	40				Volts
Peak Reverse Voltage	V_{RRM}	40				Volts
Minimum Reverse Breakdown Voltage	V_{BR}	40				Volts
Average Rectified Current at Temp =25 °C	I _{F(avg.)}	0.2				mA
Non-repetitive Peak Forward Surge Current, at t=1.0s	I _{FSM}	0.6				Amps
Power Di ssi pati on Derate Above 25°C	P _{TOT}	225				mW
Maximum Forward Voltage	V _F	$0.38V @ I_F=1.0 mA$ $0.50V @ I_F=10 mA$ $1.00V @ I_F=40 mA$				Volts
Maximum Reverse Current at 25V	I _R	1.0				μΑ
Typical Junction Capacitance (Notes 1)	CJ	5.0				pF
Typical Thermal Resistance	$R_{ heta JA}$	556				℃/W
Junction Temperature and Storage Temperature Range	T _{STG}	-55 ∼ + 150				${\cal C}$
Circuit Figure		Single	Common Anode	Common Cathode	Series	

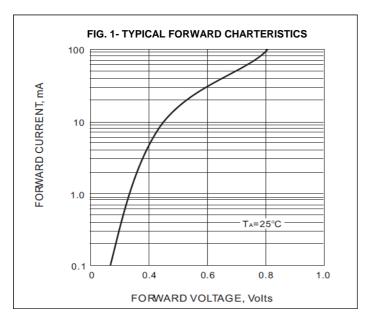
Note: 1. C_J at Reverse Voltage = 0V, f=1MHz

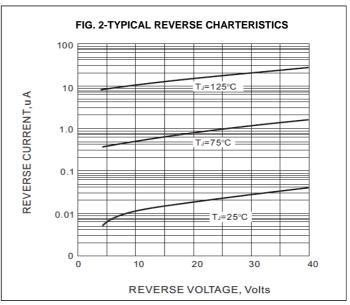


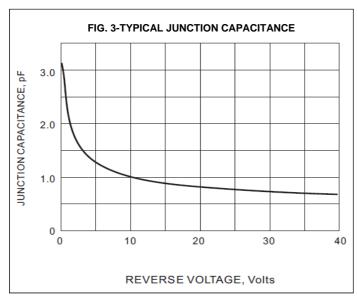


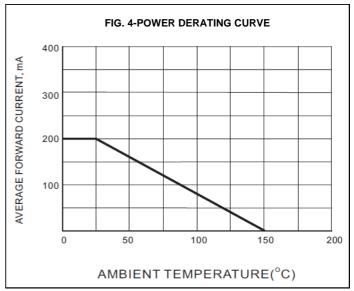
BAS40W SERIES

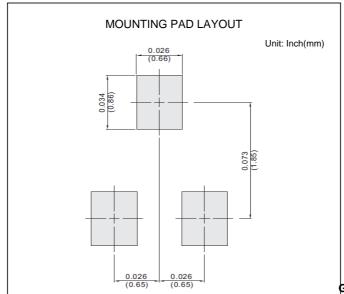
RATINGS AND CHARACTERISTIC CURVES











GOOD ELECTRONIC CO., LTD